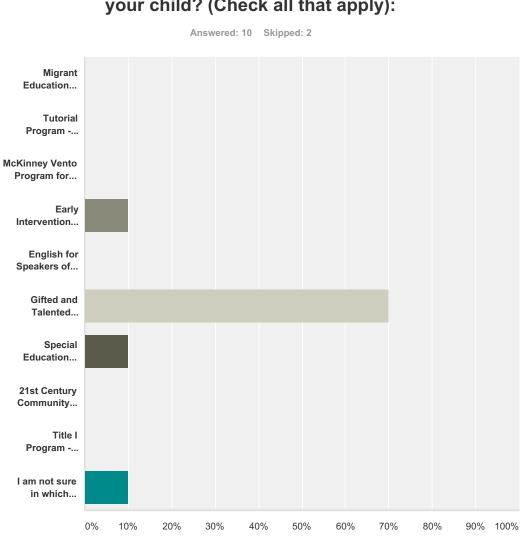
Q1 My child attends the following school: (Please complete a survey for each child) Answered: 12 Skipped: 0 Atha Road Elementary **Bay Creek** Elementary Harmony Elementary Loganville Elementary Monroe Elementary Sharon Elementary Walker Park Elementary Walnut Grove Elementary Youth Elementary **Carver Middle** School Loganville Middle School Youth Middle School Loganville High School Monroe Area High School Walnut Grove High School Community/Partn er in... 0% 10% 20% 30% 40% 50% 60% 70% 80% 90% 100%

Responses

2016-2017 Parent Input for School Quality and Improvement Survey

Atha Road Elementary	0.00%	0
Bay Creek Elementary	100.00%	12
Harmony Elementary	0.00%	0
Loganville Elementary	0.00%	0
Monroe Elementary	0.00%	0
Sharon Elementary	0.00%	0
Walker Park Elementary	0.00%	0
Walnut Grove Elementary	0.00%	0
Youth Elementary	0.00%	0
Carver Middle School	0.00%	0
Loganville Middle School	0.00%	0
Youth Middle School	0.00%	0
Loganville High School	0.00%	0
Monroe Area High School	0.00%	0
Walnut Grove High School	0.00%	0
Community/Partner in Education/School Council Represenative	0.00%	0
otal		12

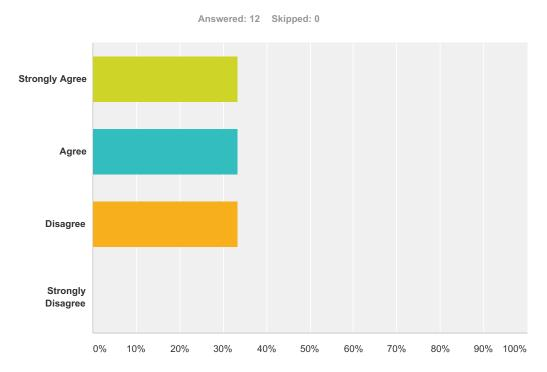


Q2 Which of the following programs serves your child? (Check all that apply):

nswer Choices	Responses	
Migrant Education Program	0.00%	0
Tutorial Program - (after school, during school or Saturday school)	0.00%	0
McKinney Vento Program for Homeless Children and Youth	0.00%	0
Early Intervention Program (EIP) - Elem. Schools	10.00%	1
English for Speakers of Other Languages (ESOL) Program	0.00%	0
Gifted and Talented Program	70.00%	7
Special Education Program	10.00%	1
21st Century Community Learning Centers (CCLC) / LEAP	0.00%	0
Title I Program - Services provided by a Title I Schools	0.00%	0
I am not sure in which programs my child participates.	10.00%	1

Total Respondents: 10

Q3 My child's teacher(s) adequately address my child's specific individualized learning needs.

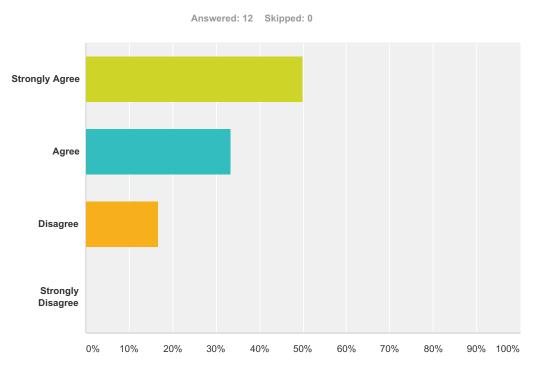


Answer Choices	Responses	
Strongly Agree	33.33%	4
Agree	33.33%	4
Disagree	33.33%	4
Strongly Disagree	0.00%	0
Total		12

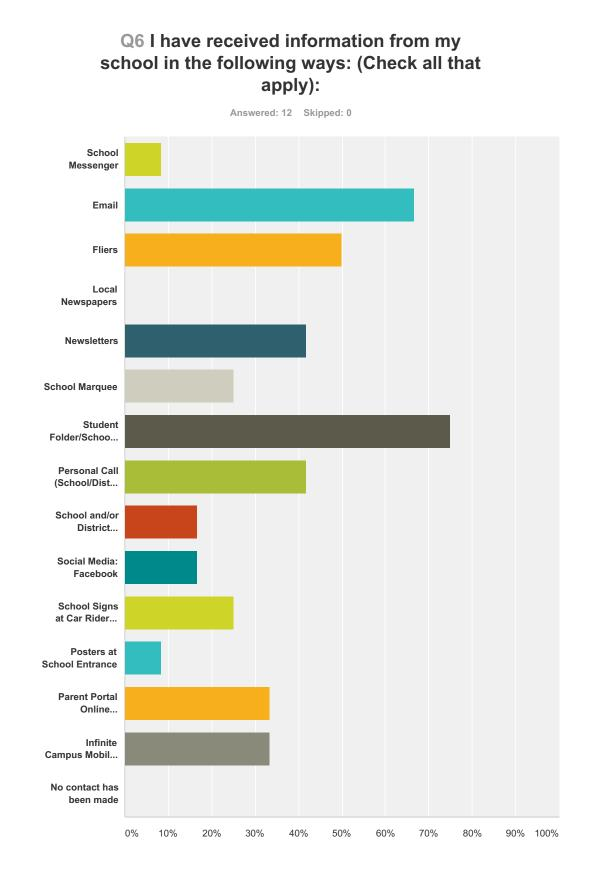
Q4 I am satisfied with the services and support provided by the school to help my child academically. Answered: 12 Skipped: 0 Strongly Agree Agree Disagree Strongly Disagree 30% 40% 50% 60% 70% 80% 0% 10% 20% 90% 100%

Answer Choices	Responses	
Strongly Agree	33.33%	4
Agree	41.67%	5
Disagree	16.67%	2
Strongly Disagree	8.33%	1
Total		12

Q5 Teachers regularly inform me about my child's academic progress in English Language Arts, Math, Science, and Social Studies.



Answer Choices	Responses
Strongly Agree	50.00% 6
Agree	33.33% 4
Disagree	16.67% 2
Strongly Disagree	0.00% 0
Total	12

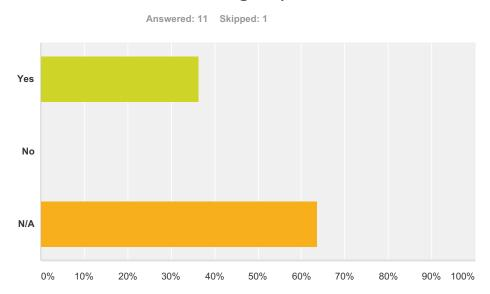


Answer Choices	Responses	
School Messenger	8.33%	1

2016-2017 Parent Input for School Quality and Improvement Survey

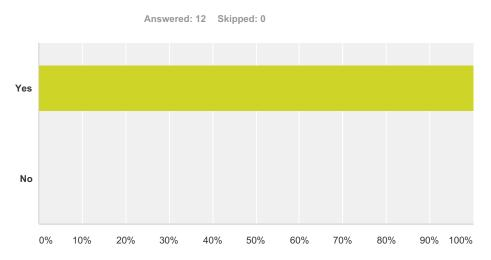
Email	66.67%	8
Fliers	50.00%	6
Local Newspapers	0.00%	0
Newsletters	41.67%	5
School Marquee	25.00%	3
Student Folder/School Agenda	75.00%	9
Personal Call (School/District Staff)	41.67%	5
School and/or District Website	16.67%	2
Social Media: Facebook	16.67%	2
School Signs at Car Rider Line	25.00%	3
Posters at School Entrance	8.33%	1
Parent Portal Online (Infinite Campus)	33.33%	4
Infinite Campus Mobile Portal App	33.33%	4
No contact has been made	0.00%	0
I Respondents: 12		

Q7 I have received written information from my child's school in my home language (if other than English).



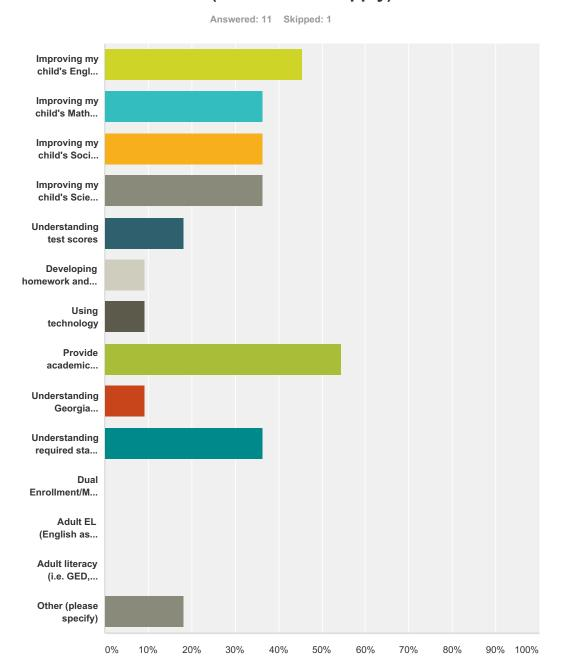
Answer Choices	Responses	
Yes	36.36%	4
No	0.00%	0
N/A	63.64%	7
Total		11

Q8 Do you understand your child's report cards and test scores?



Answer Choices	Responses
Yes	100.00% 1
No	0.00%
Total	1

Q9 I would like parent engagement funds (if available) to be used to provide the following trainings/programs at my child's school. (Check all that apply):

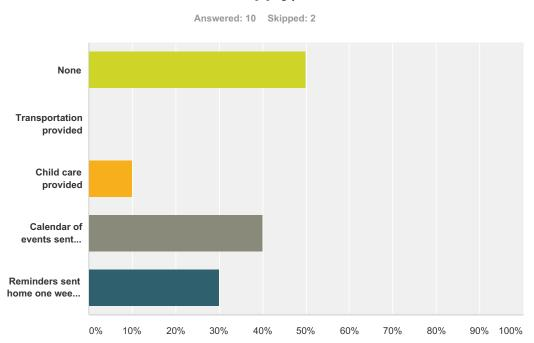


Answer Choices	Responses	
Improving my child's English Language Arts skills	45.45%	5
Improving my child's Math skills	36.36%	4
Improving my child's Social Studies skills	36.36%	4
Improving my child's Science skills	36.36%	4

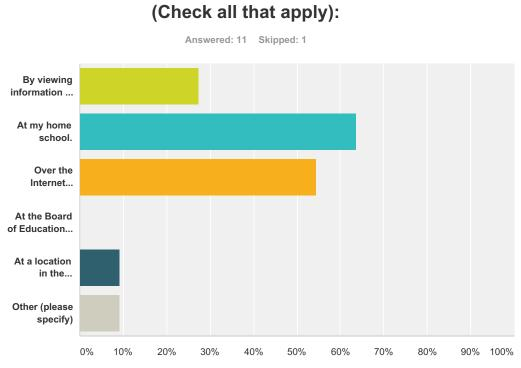
2016-2017 Parent Input for School Quality and Improvement Survey

Understanding test scores	18.18%	2
Developing homework and study habits	9.09%	1
Using technology	9.09%	1
Provide academic materials for parents to use with their student in the home	54.55%	6
Understanding Georgia Standards of Excellence (English Language Arts, Math, Science and Social Studies)	9.09%	1
Understanding required state assessments (GA Milestones, End of Grade and End of Course assessments)	36.36%	4
Dual Enrollment/Move On When Ready	0.00%	0
Adult EL (English as Second Language)	0.00%	0
Adult literacy (i.e. GED, beginning reading, math, etc.)	0.00%	0
Other (please specify)	18.18%	2
Total Respondents: 11		

Q10 I will need the following assistance for me to participate in school events and Title I Program sponsored activities.(Check all that apply):

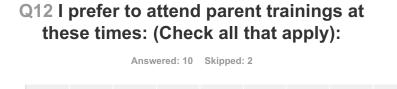


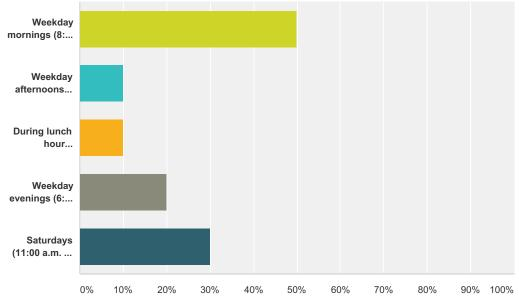
Answer Choices	Responses	
None	50.00%	5
Transportation provided	0.00%	0
Child care provided	10.00%	1
Calendar of events sent home regularly	40.00%	4
Reminders sent home one week before the event	30.00%	3
Total Respondents: 10		



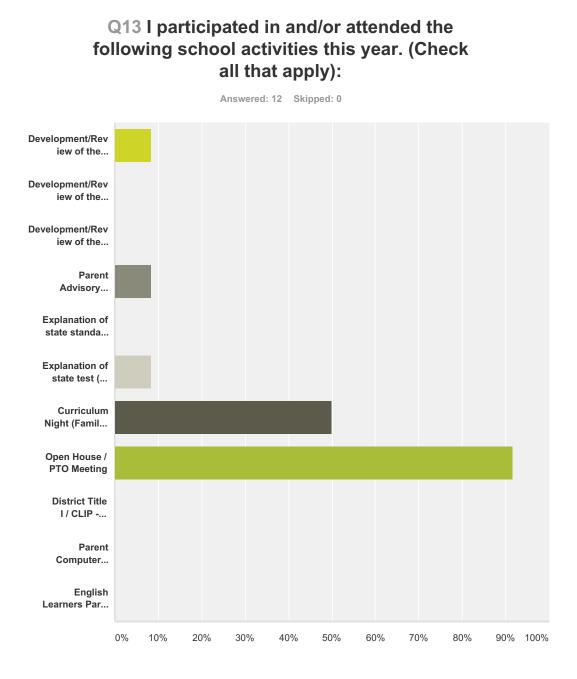
Answer Choices	Responses	
By viewing information on the district website.	27.27%	3
At my home school.	63.64%	7
Over the Internet (streaming/video)	54.55%	6
At the Board of Education training rooms.	0.00%	0
At a location in the community (church, community center, etc.)	9.09%	1
Other (please specify)	9.09%	1
Total Respondents: 11		

Q11 I prefer to attend parent trainings: (Check all that apply):





Answer Choices	Responses
Weekday mornings (8:00 a.m. to 12:00 p.m.)	50.00%
Weekday afternoons (1:00 p.m. to 4:00 p.m.)	10.00%
During lunch hour (Lunch-N-Learn with your child)	10.00%
Weekday evenings (6:00 p.m. to 9:00 p.m.)	20.00%
Saturdays (11:00 a.m. to 2:00 p.m.)	30.00%
Total Respondents: 10	



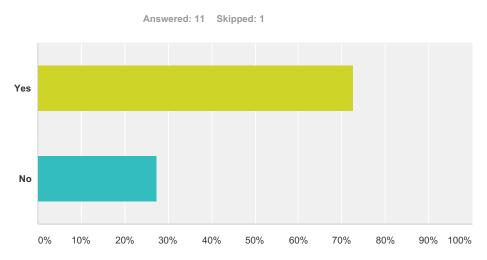
Answer Choices	Responses	
Development/Review of the Parental Involvement Plan	8.33%	1
Development/Review of the School Parent Compact	0.00%	0
Development/Review of the Title I Program Plan/Evaluation and School Improvement Plan	0.00%	0
Parent Advisory Committees/Councils/School Governance Team	8.33%	1
Explanation of state standards and school curriculum (GA Standards of Excellence)	0.00%	0
Explanation of state test (GA Milestones, End of Grade, End of Course Test, ACCESS Test, GKIDS)	8.33%	1
Curriculum Night (Family Reading / Math Night, Science or Social Studies)	50.00%	6
Open House / PTO Meeting	91.67%	11

2016-2017 Parent Input for School Quality and Improvement Survey

SurveyMonkey

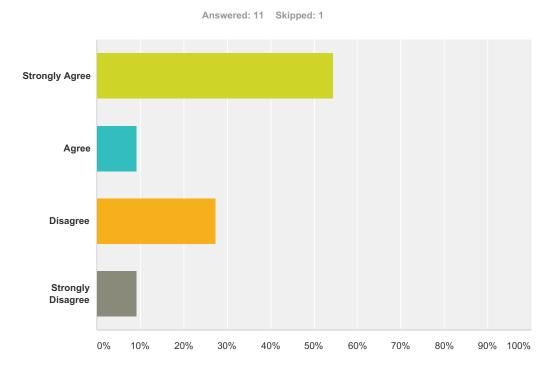
District Title I / CLIP - Comprehensive LEA (District) Implementation Planning Meeting (CLIP)	0.00%	0
Parent Computer Classes/Workshops	0.00%	0
English Learners Parent Orientation	0.00%	0
Total Respondents: 12		

Q14 Do you think that all children in your child's school have the same opportunity to learn and succeed?

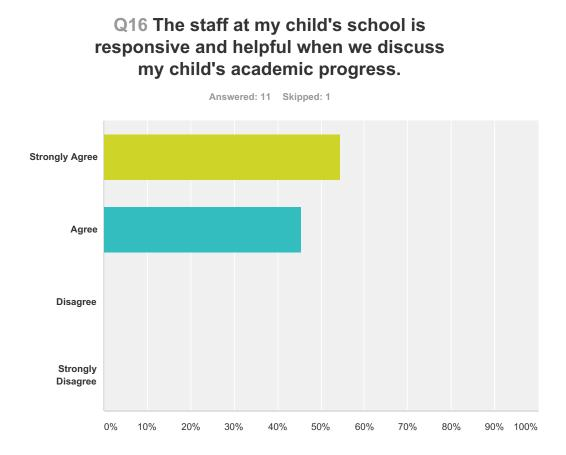


Answer Choices	Responses
Yes	72.73% 8
Νο	27.27% 3
Total	11

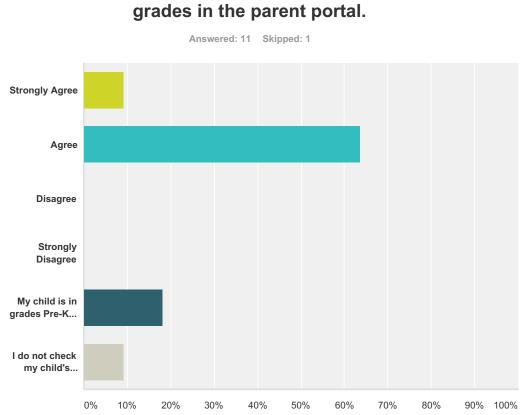
Q15 Walton County School System provides every student equal access to experienced, highly qualified (certified in the area in which they are teaching) teachers.



Answer Choices	Responses
Strongly Agree	54.55% 6
Agree	9.09% 1
Disagree	27.27% 3
Strongly Disagree	9.09% 1
Total	11



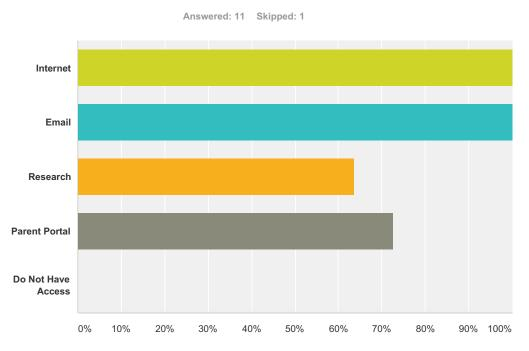
Answer Choices	Responses
Strongly Agree	54.55% 6
Agree	45.45% 5
Disagree	0.00% 0
Strongly Disagree	0.00% 0
Total	11



Answer Choices	Responses	
Strongly Agree	9.09%	1
Agree	63.64%	7
Disagree	0.00%	0
Strongly Disagree	0.00%	0
My child is in grades Pre-K - 3.	18.18%	2
I do not check my child's grades electronically (online or using an app).	9.09%	1
Total		11

Q17 My child's teachers regularly update grades in the parent portal.

Q18 I have access to devices (phone, computer, eReader, iPad, Kindle, etc.) to make use of the following (Check all that apply):



Answer Choices	Responses	
Internet	100.00%	11
Email	100.00%	11
Research	63.64%	7
Parent Portal	72.73%	8
Do Not Have Access	0.00%	0
Total Respondents: 11		

Q19 OPTIONAL: What would you most like to see improved within the Walton County School System?

Answered: 6 Skipped: 6

Q20 Optional: Please share your contact information.

Answered: 4 Skipped: 8

Answer Choices	Responses
Name:	100.00% 4
Phone Number:	100.00% 4
Email Address	100.00% 4